SARITA MOTIF - ESTATE SERIES

60 ½ x 36 ½ x 25 (1540 x 920 x 640) • Fax on Demand #1299

MODEL #AI6036M



AQUATIC ADVANTAGE

- National distribution
- 6 manufacturing facilities
- Private fleet
- Centralized customer service
- Field support
- 24-hour fax-on-demand

COLOR & TRIM OPTIONS

Stock	Premium
Almond (C, M)	Black (C, M)
Bone (C, M)	Cashmere (M)
Linen/Biscuit (C, M)	Mexican Sand (M)
Sterling Silver (C, M)	Red (M)
White (C, M)	Sandbar (M)

C = Color Matched Trim

M = Metallic Trim (Brushed Nickel, Chrome, Polished Brass)

FEATURES

- 7 hydrotherapy jets: pressure-flo (4), StressEaz neck and shoulder therapy (2), recessed rotary (1)
- 1.75hp pump
- Electronic on/off control
- Deep bathing well
- Slip-resistant floor
- Pre-leveled ABS support base
- Quiet pad anti-vibration pump mount
- Universal drain
- Lucite cast acrylic surface
- Limited lifetime warranty

OPTIONS

- Chromatherapy LED lighting
- 1.5kW inline maintenance heater
- Comfort pillow:
 Biscuit, Black, White
- Bolt-on grab bar(s):
 Chrome, Oil-Rubbed Bronze,
 Polished Brass, Brushed Nickel,
 Color Matched (Biscuit, White)
- Cable drive waste & overflow: Chrome, Oil Rubbed Bronze, Polished Brass, Brushed Nickel, Color Matched (Biscuit, Bone, White)

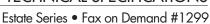
















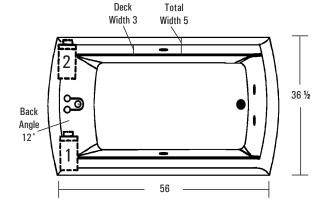
60 ½ x 36 ½ x 25 (1540 x 920 x 640) inches (mm)

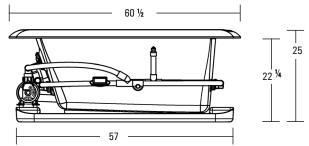


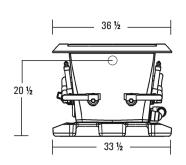












FEATURES Ibs (kg)

Dimensional Tolerance \pm 3/8". Dimensions needed for site preparation should be measured from the unit. Aquatic assumes no responsibility for preparatory work.

Type and Model #	Material	Jets	Pump	Heater	Controls	Drain	Pkg. Wt.
Whirlpool #Al6036M	Acrylic	7	1.75 HP	1.5 kw Inline (optional)	Electronic on/off	Universal	191 (87)

DIMENSIONS inches (mm)

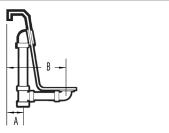
Width	Depth	Height	Skirt
Overall / Net	Overall / Net	Overall / Net	Height
60 ½ (1540)	36 ½ (920)	25 (640)	-

SUMP DATA inches (mm)

Capacity to	Min. Operating
Overflow	Capacity
gal (ltr)	gal (ltr)
74 (1880)	55 (208)

PLUMBING DIMENSIONS inches (mm)

А	В
6 (150)	14 (355)



ELECTRICAL DATA

Component	Specification	Requirement	
Pump	1.75 HP; 12 AMP; 110 V	15 AMP; 110V, separate circuit; Class A GFCI	
Optional Heater	1.5 kW; 12.5 AMP; 110 V	15 AMP; 110V, separate circuit; Class A GFCI	

NOTES:

1) Where applicable, utilize cut-out templates packed with unit for deck cutouts.

2) 16×20 (405×510) minimum access required at pump/blower location(s).