42 x 34 x 75 (1070 x 865 x 1905) • Fax on Demand #1022



### **FEATURES**

- Shower stall
- Smooth wall finish
- Molded toiletry shelves
- Above-floor rough
- Slip-resistant textured bottom
- Center drain
- Gelcoat surface
- 5-year limited warranty

## **OPTIONS**

- Grab bar reinforcement
- Factory installed assisted care grab bars
- Brass shower drain
- Shower door series L0517, LS531

# AQUATIC ADVANTAGE

- National distribution
- 5 manufacturing facilities
- Private fleet
- Centralized customer service
- Field support
- 24-hour fax-on-demand

#### **COLOR & TRIM OPTIONS**

Stock	Premium
Almond	Black
Biscuit	Mexican Sand
Bone	Sand Bar
Linen	
Sterling Silver	
White	







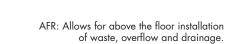
Fax on Demand #1022

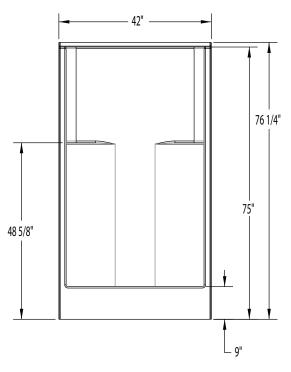
# 1423CM

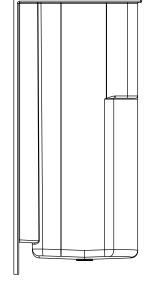
42 x 34 x 75 (1070 x 865 x 1905) inches (mm)

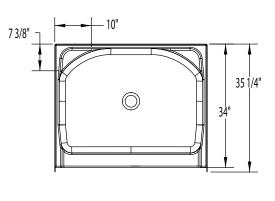












FEATURES Ibs (kg) Dimensional Tolerance ± %". Dimensions needed for site preparation should be measured from the unit. Aquatic assumes no responsibility for preparatory work.

Model #	Material	Wall Finish	Pieces	Drain	Seat	Net Wt.	Pkg. Wt.
AFR Shower #1423CM	Gelcoat	Smooth	1	Center	_	104 (47)	109 (49)

#### **DIMENSIONS**

Specifications	inches (mm)		
Width: Overall / Net	42 (1070) )		
Depth: Overall / Net	35 ¼ (895) / 34 (865)		
Height: Overall / Net	76 1/4 (1935) / 75 (1905)		
Enclosure Opening	37 ¾ (960)		
Skirt Height	9 (230)		
Drain Rough-In (from Back Wall)	15 ¾ (400)		
Drain Rough-In (from Side Wall)	21 (535)		
Drain: Diameter / Clearance	3 1/4 (85) / 3 3/4 (95)		

#### FRAMING DIMENSIONS inches (mm)

Туре	<b>D</b> Depth	<b>W</b> Width	<b>H</b> Height	А	В	С
Alcove	35 ¼ (895)	42 1/8 (1070)	-	Box Out	21 (535)	15 3/4 (400)

