42 x 34 x 72 (1070 x 865 x 1830) • Fax on Demand #1021



## **FEATURES**

- Shower stall
- Smooth wall finish
- Molded toiletry shelves
- Slip-resistant textured bottom
- Center drain
- Gelcoat surface
- 5-year limited warranty

# **OPTIONS**

- Grab bar reinforcement
- Factory installed assisted care grab bars
- Brass shower drain
- Shower door series L005, LS531

# AQUATIC ADVANTAGE

- National distribution
- 5 manufacturing facilities
- Private fleet
- Centralized customer service
- Field support
- 24-hour fax-on-demand

#### **COLOR & TRIM OPTIONS**

Stock	Premium
Almond	Black
Biscuit	Mexican Sand
Bone	Sand Bar
Linen	
Sterling Silver	
White	





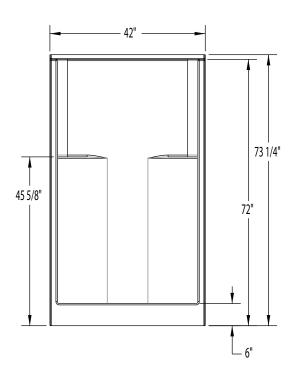


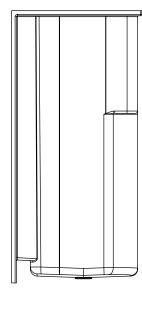
Fax on Demand #1021

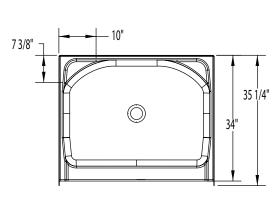
1423C

42 x 34 x 72 (1070 x 865 x 1830) inches (mm)









FEATURES Ibs (kg)

Dimensional Tolerance  $\pm$  %". Dimensions needed for site preparation should be measured from the unit. Aquatic assumes no responsibility for preparatory work.

Model #	Material	Wall Finish	Pieces	Drain	Seat	Net Wt.	Pkg. Wt.
Shower #1423C	Gelcoat	Smooth	1	Center	_	102 (46)	107 (49)

## **DIMENSIONS**

Specifications	inches (mm)
Width: Overall / Net	42 (1070)
Depth: Overall / Net	35 ¼ (895) / 34 (865)
Height: Overall / Net	73 1/4 (1860) / 72 (1830)
Enclosure Opening	37 ¾ (960)
Skirt Height	6 (150)
Drain Rough-In (from Back Wall)	15 ¾ (400)
Drain Rough-In (from Side Wall)	21 (535)
Drain: Diameter / Clearance	3 1/4 (85) / 3/4 (20)

## FRAMING DIMENSIONS inches (mm)

Туре	<b>D</b> Depth	<b>W</b> Width	<b>H</b> Height	Α	В	С
Alcove	35 ¼ (895)	42 1/8 (1070)	_	Box Out	21 (535)	15 ¾ (400)

