42 x 42 x 6 (1070 x 1070 x 150) • Fax on Demand #1226



FEATURES

- Shower pan
- Slip-resistant, textured bottom
- Extended tiling flange (3T)
- Enhanced front profile
- Includes drain assembly and cover
- Patented design features:
 - corner drainage channels
 - step-design finishing guides
 - extended nailing flange
- Center drain
- Acrylic surface
- 5-year limited warranty

AQUATIC ADVANTAGE

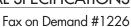
- National distribution
- 5 manufacturing facilities
- Private fleet
- Centralized customer service
- Field support
- 24-hour fax-on-demand

COLOR & TRIM OPTIONS

Stock	Premium
Almond Biscuit Bone Linen Sterling Silver White	Black Mexican Sand Sand Bar





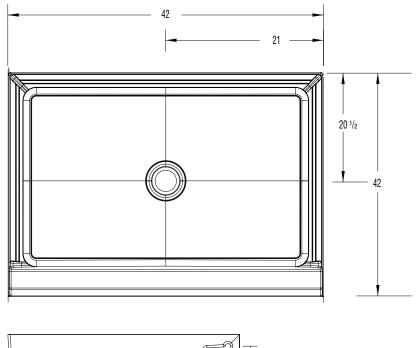





4242APANB

 $42 \times 42 \times 6 (1070 \times 1070 \times 150)$ inches (mm)







FEATURES | Ibs (kg) Dimensional Tolerance ± %". Dimensions needed for site preparation should be measured from the unit. Aquatic assumes no responsibility for preparatory work.

Model #	Material	Drain	Net Wt.	Pkg. Wt.
Shower Pan #4242APANB	Acrylic	Center	31 (14)	36 (16)

DIMENSIONS

Specifications	inches (mm)
Width: Overall / Net	42 (1070)
Depth: Overall / Net	42 (1070)
Height: Overall / Net	7 1/4 (185) / 6 (150)
Enclosure Opening	-
Skirt Height	6 (150)
Drain Rough-In (from Back Wall)	20 ½ (520)
Drain Rough-In (from Side Wall)	21 (535)
Drain: Diameter / Clearance	3 1/4 (85) / 3/4 (20)

FRAMING DIMENSIONS inches (mm)

Туре	D Depth	W Width	H Height	А	В	С
Alcove	42 (1065)	42 (1065)	-	Box Out	21 (535)	20 ½ (520)

