## GRUNDFOS EZ BOOST<sup>™</sup> SYSTEM



# Pressure boosting made EZ





**BE THINK INNOVATE** 

## EZ BOOST<sup>™</sup> SYSTEM

## EZ Boost System solves low water pressure

If your problem is low water pressure, Grundfos EZ Boost is your solution. Grundfos EZ Boost provides constant water pressure – even while multiple taps are on, and is perfect for large residential & light commercial pressure boosting applications:

- condos
  irrigation
  grocery
- plus many other boosting applications

Grundfos' EZ Boost is a complete pressure boosting system that includes pump, controller, tank, mounting brackets, and pressure sensor. Its high-quality construction and rugged design ensures low-maintenance and trouble free operation. EZ Boost can be installed just about anywhere; it is simple to install and simple to operate. Additionally, it is competitively priced when compared to other pressure boosting alternatives.

## **CASE STORY**

#### Ice cream restaurant application

Submitted by Wes Blumenauer, CEO The Blumenauer Corporation Ocoee, Florida

Wes received a phone call late on a Monday afternoon from a desperate plumber looking for a pump to solve a water pressure problem at a Friendly's Ice Cream Restaurant in Clermont, Florida.

The first problem was the city's water main could only supply 20 PSI to the restaurant. The plumber said at least 60 PSI was required to operate the soda machines and flush the toilets.

The second problem was that the restaurant was slated to open on Wednesday morning – meaning a solution had to be found, installed and properly operating in one day!

### **Grundfos EZ Boost features:**

- Maintenance-free
  Seal-less and self-cooling
- > Dry-run protection
  - Protects the pump from damage if the water supply runs dry
- Standard home outlet voltages (single phase)
  All models available in 230 volt and some models available in 115 volt
- Soft-start
  - Prevents water hammer in pipes and stress on the pump (also minimizes flickering lights)
- Overload and underload protection
  Slows or stops the pump to protect the motor during unstable voltage conditions
- Many installation options:
  - Wall-mounted
    Framed-in
    - Equipment build-on
  - Portable devices

In-ground



Wes recommended the Grundfos EZ Boost System model 22BMQE10-190 which, fortunately, he had in stock.

On Wednesday morning, Wes stopped by the restaurant and found it packed with customers. When it was convenient he discussed the situation with the owner who was delighted with the Grundfos EZ Boost System.

# **CASE STORY**

### Luxury home application

Submitted by Rusty George, General Manager R.L. Feezer Construction Inc. Sykesville, Maryland

Central Maryland illustrates a common problem when it comes to water pressure for larger homes. The water level in the area's 6" rock wells is very deep, and the yields are inadequate to pump from the well direct to housing fixtures. Therefore a holding tank becomes necessary. Often the only place to install a holding tank is in the basement – particularly in the North East where sub-zero temperatures are common during winter.

Installing a 600 - 1000 gallon holding tank in a basement presents another problem....how to get a large 32" wide X 62" long X 62" tall, rectangular holding tank down a flight of stairs that, halfway, turns left at a landing and through a 30" doorway. Since the tank is larger than the door's opening size, the door's frame must be widened to fit the unruly holding tank.



However, R. L. Feezer Construction Inc. solves this problem with Grundfos EZ Boost. According to General Manager Rusty George, "Traditional tank sizes are dictated because the pressure boosting pump has to be mounted inside the tank, requiring a large tank. With EZ Boost's external installation, we have many more options for tank selection, so now we use a round tank that is easier to install, costs less, and eliminates expensive rework of door jambs." The result was a savings to the homeowner in terms of the cost of the tank and labor.



## **EZ Boost Quick Sizing Guide**

Choosing the appropriate EZ Boost pump for your application is simple: 1. Determine how much pressure you need at your maximum flow.

- 2. Find out how much pressure you have available (minimum inlet pressure).
- 3. Select a pump from the chart that gives you the difference.

residential -

installation

Example: I need maximum 15 gpm with a total pressure of 60 psi. My minimum inlet pressure available is 20 psi, so I need a boost of 40 psi. The correct selection would be a Model 15 BMQE 05A-110.

Additional (boost) pressure required

in PSI									
90	15 BMQE 07B-180			22 BA	AQE 10C-190				
80									
70									
60	15 BMQE	15 BMQE 05A-110							
50				22 B/	AQE 05B-120				
40							30 BMQE 10C-130		
30				22 BI	MQE 05A-80				
20				30 BMQE 05B-90					
10									
	5	10	1	5	20	25	30	35	39
	Flow required in gallons per minute (GPM)								

# **APPLICATIONS**

## **Doctor's offices**

With an existing office space, flexible installation options are a welcome advantage. Small offices like this one may not have much mechanical space. The solution: The EZ Boost System was installed above the lay-in ceiling.

Most pumps would be too noisy for this type of installation but not the EZ Boost System. Its variable frequency drive operation is smooth and quiet.

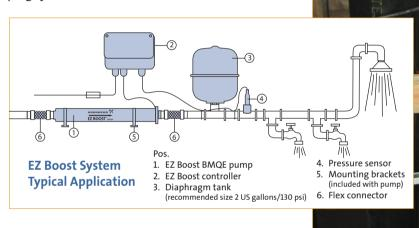
The pressurized diaphragm tank can sit horizontally and the pump is installed inline with the piping system.



Installation above ceiling and closeup view

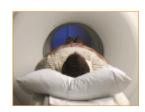
Pressure Sensor \_\_\_\_\_ Diaphragm Tank \_\_\_\_\_

BMQE Pump



### **MRI** facilities

An MRI facility might need extra pressure to cool the MRI machine. Even with space at a premium, the EZ Boost has been installed in a space as small as a janitor's closet.



### Condominiums

For multiple housing units, EZ Boost can be installed in parallel (each pump must be connected its own controller. Pumps can be installed either horizontally or vertically.





### Laundry

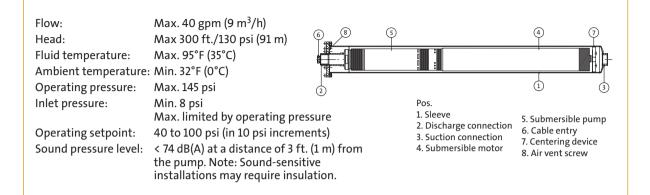
The EZ Boost System can make it possible to run multiple fixtures without loss in pressure. Compact, clean installation and quiet operation make EZ Boost a perfect choice for laundry applications.



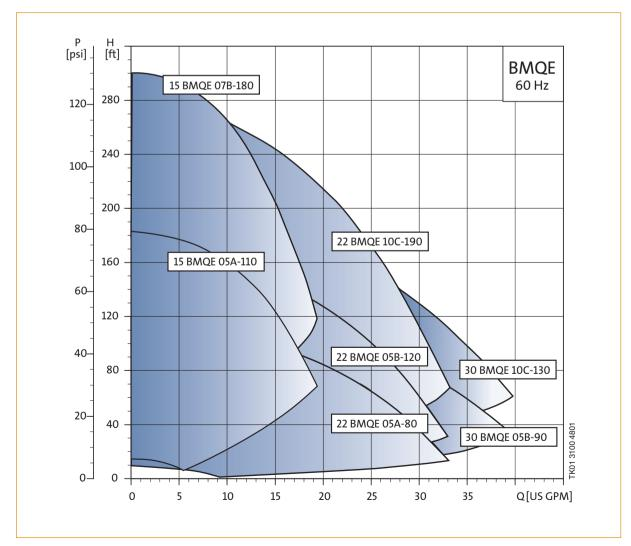
### Luxury homes

Comfort and convenience for luxury homes...with an EZ Boost System in place, an upstairs bathroom or shower can have the same water pressure as downstairs. Filling the pool... while taking a bath...while running the dishwasher! is no longer a problem.

## **Technical data**



## **Performance curves**



**Grundfos — a world-wide supplier** Grundfos offers an efficient world-wide service

network. Experienced service technicians and all necessary spare parts are available at short notice in all corners of the world.

L-EZ-SL-001 3/06 (US) Subject to alterations

GRUNDFOS Pumps Corporatio 17100 West 118th Terrace Olathe, Kansas 66061 Telephone: 913 227 3400 Fax: 913 227 3500 GRUNDFOS Canada Inc. 2941 Brighton Road Oakville, Ontario L6H 6C9 Canada Telephone: 905 829 9533 Fax: 905 829 9512 Bombas GRUNDFOS de Mexico S.A. de C.V. Boulevard TLC #15 Parque Stiva Aeropuerto Apodaca, N.L. Mexico 66600 Telephone: 52 81 8144 4000 Fax: 52 81 8144 4010

