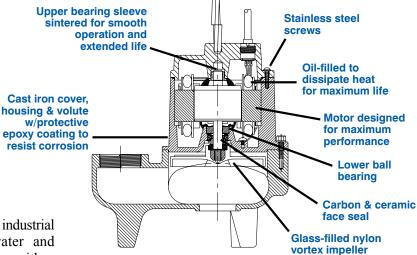
Little GIANT®

95 SERIES



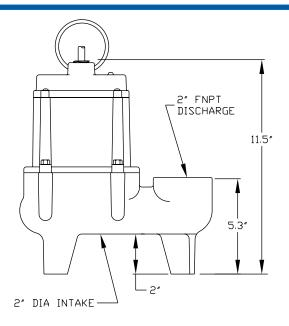
Features

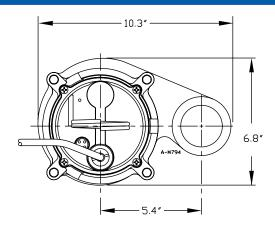
- Handles liquids and solid waste materials up to 2" diameter
- Cast iron pump housing and cover with protective epoxy coating for corrosion resistance
- Oil-filled motor housing for lifetime lubrication and rapid heat dissipation
- Stainless steel fasteners
- Mechanical seals (stainless steel spring, nitrile parts, carbon and ceramic faces)
- Thermal overload protection
- Manual and Automatic models available
- Automatic operation has 9" to 14" "On" level and 2" to 6" "Off" level range with piggyback mechanical float switch
- All 115 volt models are UL/CSA listed



For residential, medium commercial and light industrial applications, the Model 9S Series Wastewater and Sewage Ejector pumps feature a 2" discharge, with a maximum lift of 18'. Cast iron housing, cover and volute have a protective epoxy coating.

95 SERIES





Specifications

Model					Solids Size	Running	Performance (GPM@Head)				Shutoff		Cord	Weight	Dimensions
No.	Item No.	Listing	HP	Volts	(dia. in.)	Amps/Watts_	5'	10'	15'	20'	Ft.	P.S.I.	Length (ft.)	(lbs.)	H x L x W (in.)
9S-CIM	509400	UL/CSA	4/10	115	2"	13/1020	80	50	16	_	18	7.8	15	36	11.6 x 10.3 x 6.8
9S-CIA-RFS	509500	UL/CSA	4/10	115	2"	13/1020	80	50	16	_	18	7.8	15	36	11.6 x 10.3 x 6.8
9S-CIM	509450	_	4/10	230	2"	6.5/1020	80	50	16	_	18	7.8	15†	36	11.6 x 10.3 x 6.8
9S-CIA-RFS	509520	UL/CSA	4/10	115	2"	13/1020	80	50	16	_	18	7.8	20	37	11.6 x 10.3 x 6.8
9S-CIA-RFS*	509510	UL/CSA	4/10	115	2"	13/1020	80	50	16	_	18	7.8	15	37	11.6 x 10.3 x 6.8
9S-CIM*	14940723	UL/CSA	4/10	115	2"	13/1020	80	50	16	_	18	7.8	15	37	11.6 x 10.3 x 6.8
9S-CIM*	14940724	_	4/10	230	2"	6.5/1020	80	50	16	_	18	7.8	15†	37	11.6 x 10.3 x 6.8
*3" discharge	RFS - Piggyback Mechanical Float Switch												†w/out plug		



П 60

CAPACITY- GALLONS/MINUTE

CAPACITY- LITERS/MINUTE

Construction

Cover	Epoxy-coated cast iron						
Motor Housing	Epoxy-coated cast iron						
Impeller Material	Nylon						
Impeller Type	Vortex						
Volute	Epoxy-coated cast iron						
Power Cord	SJTW						
Mechanical Shaft Seal	Nitrile with carbon and ceramic faces						
Fasteners	Stainless steel						
Shaft	Steel						
Bearings	Upper sintered sleeve and lower ball bearing						



100



