astewater

16EH Series





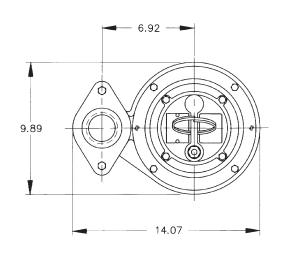


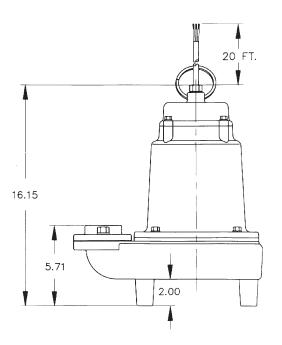
Features

- Handles liquids and solid waste materials up to 3/4" diameter
- Cast iron pump housings with protective epoxy coating for corrosion and rust resistance
- Oil-filled motor housings for lifetime lubrication and rapid heat dissipation
- Stainless steel screws, bolts and lifting ring
- Mechanical seal (stainless steel spring, nitrite parts, carbon and ceramic faces) for long life and reliability
- Secondary exclusion seal to help protect mechanical seal
- High speed, 3450 RPM, 1 HP, ball bearing motor and thermal overload protection
- Permanent split capacitor design
- Capacitor and power cord connections isolated from oil-filled housing for ease of field maintenance
- Dynamically balanced two vane nonclogging impeller with pump-out vanes extend life of pump



Dimensional Outline





Specifications

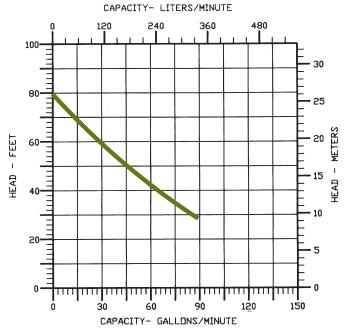
Model	Item	Discharge	Solids Size	Listing	НР	Volts	Phase	Hz.	RPM	Amps/	S	hutoff	Cord	Weight
No.	No.	Discharge	(dia. in.)	Listing	III	VUILS	Filase	112.	ITEIN	Watts	Ft.	P.S.I.	Length (ft.)	(lbs.)
16EH-CIM	514520*	2" FNPT	3/4	UL/CSA	1	230	1	60	3450	10.2/2200	81	35.1	20	82
16EH-CIM	514530*	2" FNPT	3/4	UL/CSA	1	208-240	3*	60	3450	6.6/1350	81	35.1	20	82
16EH-CIM	514540*	2" FNPT	3/4	UL/CSA	1	460	3*	60	3450	3.2/1350	81	35.1	20	82
16EH-CIM	514550	2" FNPT	3/4	CSA	1	575	3*	60	3450	2.5/1350	81	35.1	20	82

^{*}without plug

Construction

Motor Housing	Epoxy-coated cast iron					
Impeller Material	Epoxy-coated cast iron					
Impeller Type	Non-clog					
Volute	Epoxy-coated cast iron					
Power Cord	16/3, STW					
Mechanical Shaft Seal	Carbon/Ceramic					
Fasteners	Stainless steel					
Shaft	Stainless steel					
Bearings	Upper and lower ball bearings					

Performance Data





Oklahoma City, OK 73157-2010 Phone: 1.800.701.7894 Fax: 1.800.678.7867 www.LittleGiantPump.com





^{*3} phase pumps require a control panel for operation