Vale[™] Technical Specification

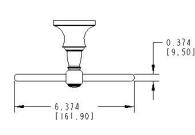
Towel Ring

DN4486

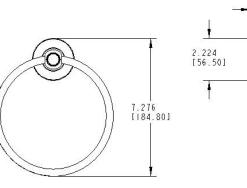
Stock Numbers:

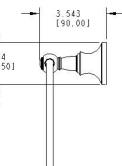
- DN4486BN Towel Ring **Brushed Nickel Finish**
- DN4486CH Towel Ring Chrome Finish
- DN4486ORB Towel Ring Oil Rubbed Bronze Finish











Materials:

Towel Ring post is die cast from highest quality zinc alloy (Zmac). Casting is plated in chrome, brushed nickel or oil rubbed bronze. Towel ring is aluminum for brushed nickel and chrome finishes and brass for oil rubbed bronze.



Installation Instructions:

- 1. Remove mounting posts from the product assemblies by loosening each setscrew.
- 2. Position the mounting plate on the wall at desired location with "UP" facing you. Mark hole locations.
- 3. Drill 2 holes as marked using 5/16" drill bit.
- Fold ends of the plastic toggle anchor together and insert into each hole in the 4. wall
- 5. Lightly tap anchors until flush with the wall.
- 6. One at a time, insert plastic pin into each anchor and lightly tap to activate anchor. Remove pin and repeat on other anchor.
- Place the mounting plate on the wall over the installed wall anchors with "UP" 7. facing you.
- 8. Tighten screws.
- Place decorative product over the mounting plate with the setscrew facing down. 9. Tighten setscrew.

Cleaning Instructions:

To preserve the fine finish of this product, clean only with a soft damp cloth. Dry well. Do not use commercial or abrasive cleaners.

Stock Number: By Creative Specialties Towel Ring

25300 AL MOEN DRIVE • NORTH OLMSTED, OH 44070 CORPORATE HEADQUARTERS: (800) 321-8809 • FAX: (800) 848-6636 INTERNATIONAL: (440) 962-2000 • FAX: (440) 962-2726 CUSTOMER SERVICE (USA): 800-882-0116 • FAX: (888) 379-2720 WWW.MOEN.COM

©Copyright Creative Specialties International 2010

Literature #BA1517