

Buy it for looks. Buy it for life.®

# Specifications

### **SINK DESCRIPTION**

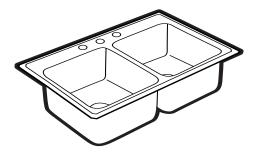
- Manufactured of 20 gauge, type 301 nickel-bearing stainless steel
- Two bowls are 14" x 16" x 8"
- The sink ledge has three fixture mounting holes, 1-1/2" in diameter and 4" on center
- Has two 3-1/2" diameter recessed drain openings
- Soundshield undercoating maximizes sound deadening and inhibits condensation
- The exposed surfaces are polished to a lustrous satin tone finish
- · Includes all necessary mounting hardware

## **CUT OUT DIMENSIONS**

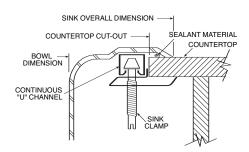
 Cut out dimensions are 32-3/8" x 21-3/8", with a 3/8" corner radius. A tolerance of plus or minus 1/16" is acceptable

### **WARRANTY**

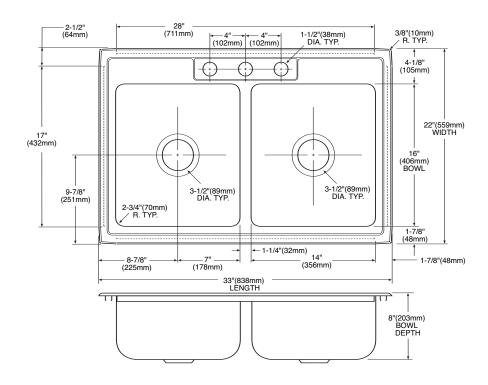
 Warranted for ten years against material or manufacturing defects



Camelot<sup>®</sup>
Double Bowl Kitchen Sink
Model: 22212
(KDED-3322-3-8)



**Installation Detail** 



# **CRITICAL DIMENSIONS**

(DO NOT SCALE)

FOR MORE INFORMATION CALL: 1-800-BUY-MOEN www.moen.com