

Buy it for looks. Buy it for life.®

## Specifications

## **DESCRIPTION**

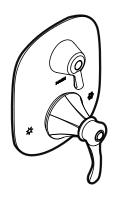
- Metal construction with various finishes identified by suffix OPERATION
- Pull-on/push-off operation of temperature and volume, rotational control of transfer valve
- Temperature operates through an 180° arc of handle travel (full cold to full hot)
- Adjustable temperature limit stop to control maximum hot water temperature
- 180° rotation of transfer valve handle with stops
- Pressure balancing mechanism maintains selected discharge temperature to  $\pm$  3.6°F ( $\pm$  2°C)

#### **STANDARDS**

- Third party certified by CSA to meet CSA B-125, ASME A112.18.1M
- ADA 🔥 for lever handles

### WARRANTY

- Lifetime limited warranty against leaks, drips and finish defects to the original consumer purchaser
- 5 year warranty if used in commercial installations

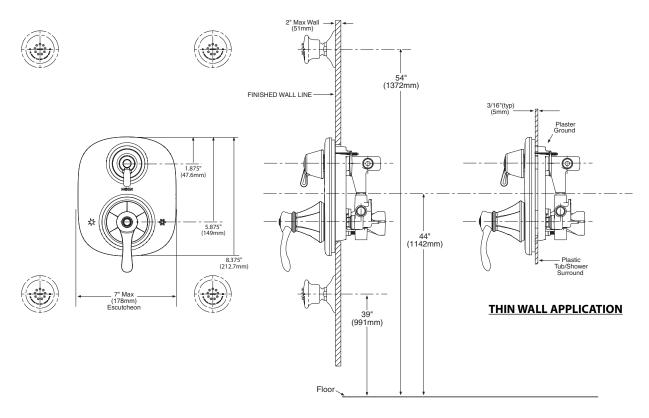


VESTIGE<sup>™</sup> MOENTROL<sup>®</sup> with Built-In 3 Function Transfer Valve Trim

**Models:** T4113 series

Valves: 3330 series,

3320 series



**THICK WALL APPLICATION** 

## **CRITICAL DIMENSIONS**

(DO NOT SCALE)

FOR MORE INFORMATION CALL: 1-800-BUY-MOEN

www.moen.com



Buy it for looks. Buy it for life.®

# Specifications

## **DESCRIPTION**

- Fixed mount showerhead only
- Nonmetallic spray face and shell
- Brass swivel ball assembly
- Available in various finishes identified by suffix

### **FLOW**

Designed to deliver 2.5 gpm (9.5 L/min) at 60 psi

## **STANDĂRDS**

Designed and manufactured to comply with the requirements of: ASME A112.18.1/CSA B125.1 and all requirements referenced therein

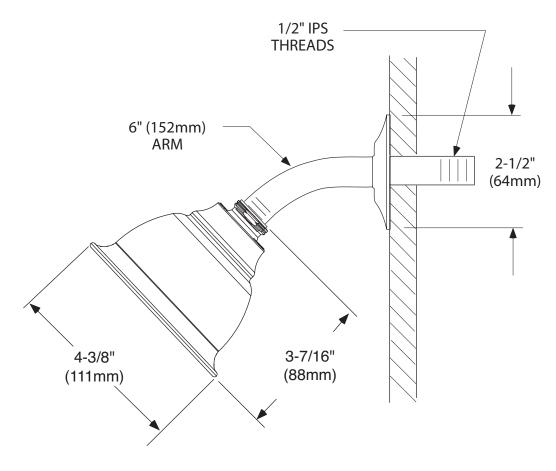
## WARRANTY

- Lifetime limited warranty against leaks, drips and finish defects to the original consumer purchaser
- 5 year warranty if used in commercial installations



**Moenflo® XL Single Function Showerhead** 

Models: 6302 series



## **CRITICAL DIMENSIONS**

(DO NOT SCALE)

FOR MORE INFORMATION CALL: 1-800-BUY-MOEN

www.moen.com



Buy it for looks. Buy it for life.®

## **DESCRIPTION**

- · Metallic spray face and shell
- Brass swivel ball assembly
- · Available in various finishes identified by suffix

## **OPERATION**

Single spray function

#### **FLOW**

• Designed to deliver 1.75 gpm max (6.6 L/min) at 80 psi

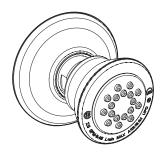
#### STANDARDS

 Third party certified to ASME A112.18.1/CSA B125.1 and all applicable requirements referenced therein

## WARRANTY

Warranted for one year against material or manufacturing defects

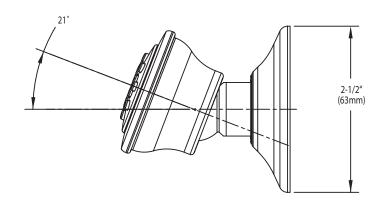
## Specifications

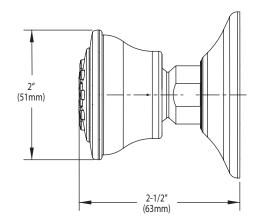


## **Small Single Function Body Spray**

Models: A501 series

### **A501 Series**





## **CRITICAL DIMENSIONS**

(DO NOT SCALE)

FOR MORE INFORMATION CALL: 1-800-BUY-MOEN

www.moen.com