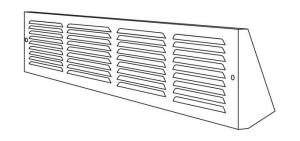
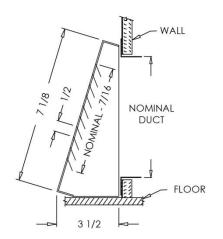
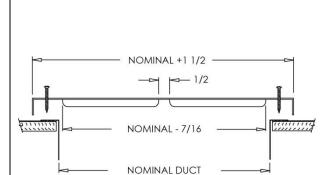


# **Residential Submittal Sheet**

1165 Series Triangular Baseboard Return Air Grille







**Model:** 1165

**Description:** Triangular Baseboard Return Air Grille 1/2"

Spacing

#### **Standard Features:**

- 1/2" spacing dual angular louvers
- Stamped from cold roll steel
- Margin edges are 7/8" projection for baseboard installation
- Mounting holes with color matching 4" baseboard Philips screws
- Rust resistant pre-coat with durable powder finish
- Soft White

☐ Soft White

#### Finishes:

**Standard Colors** 

☐ Driftwood Tan

### **Designer Colors**

- ☐ Almond☐ Black Velvet
  - ☐ Camaro Silver☐ Coffee Tan
- ☐ Navajo White☐ Vanilla

☐ Bronze

## **Additional Information:**

Project / Location:	Submittal Notes
Engineer:	
Architect:	
Contractor:	