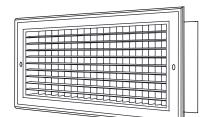
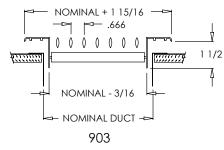


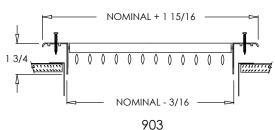
Commercial Submittal

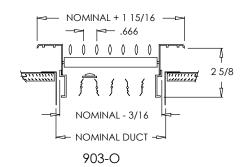
Double Deflection Adjustable Aluminum Blade Grille (front blades parallel to longest dimension)

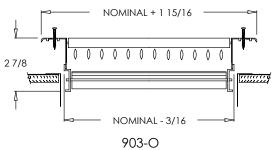
MODEL: 903











Standard Features:

- Double deflection surface mount grille with adjustable airfoil blades
- Front blades parallel to longest dimension, back blades parallel to shortest dimension
- · Extruded aluminum surface mount frame with signature line marks
- Provides 4-way airflow on one plane
- Nylon bushings on adjustable blades prevent metal on metal rattle
- · Countersunk mounting holes with color matching Phillips Posidriv screws
- Rust resistant pre-coat with durable powder finish
- · Soft White

Options:

Recessed screwdriver operated Opposed Blade Damper (903-0) 2" ADC compliant round collar with bead for ease of installation (square sizes only)

Heavy Duty Construction

MRI Compatible

Insect Screen

Fractional, exact I.D. and O.D. sizes

T-20 Tamper Proof Screws

Finishes:

STANDARD COLORS Soft White Driftwood Tan Mill Finish

DESIGNER COLORS Black Bronze Storm Gray Cement Gray Satin Anodized

Aluminum Paint Coffee Tan Warm White

☐ Glossy White

Additional Information: Project / Location: Engineer: Architect: Contractor:

Submittal	Notes