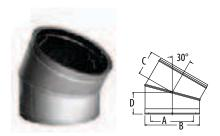
30° Elbow

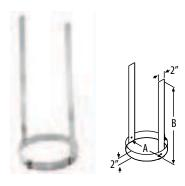


Use for offsets around obstructions such as rafters, ridgepoles, or joists. May have one pairs of elbows if needed. Offsets greater than 30° are not permitted in accordance to UL 103 standards. Large diameters are restricted to one pair of elbows.

Available in galvalume (GA) and stainless steel (SS) outer wall and stainless steel inner wall. Fasten with screws.

SIZE	10"	12"	14"	16"	18"	20"	22"	24"
A	10"	12"	14"	16"	18"	20"	22"	24"
В	12"	14"	16"	18"	20"	22"	24"	26"
С	5 %"	6 1/8"	63/8"	6 5%"	9"	9"	9"	9"
D	6 5%"	6 %"	7 1/8"	7 3/8"	9"	9"	9"	9"
GA STOCK #	99166	99266	99366	99466	99566	99666	99766	99866
SS STOCK #	99166SS	99266SS	99366SS	99466SS	99566SS	99666SS	99766SS	99866SS

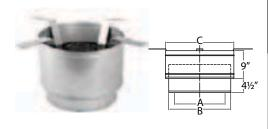
Elbow Strap



Use to prevent excessive weight on the elbows by supporting the weight of the chimney. Required to be installed between two elbows in offset installations. Multiple elbow straps may be required for offset installations. Refer to installation instructions.

SIZE	10"	12"	14"	16″	18"	20"	22"	24"
А	12"	14"	16"	18"	20"	22"	24"	26"
В	30"	30"	30"	30"	36"	36"	36"	36"
STOCK#	99160	99260	99360	99460	99560	99660	99760	99860

Round Ceiling Support Box



Supports chimney pipe and provides a positive connection between support box and chimney. Supports up to 40' of DuraTech Chimney. Trim collars are sold separately. (For 10" use DuraBlack Slip Connector to attach DuraBlack to the support box. See DVL/DuraBlack section).

SIZE	10"	12"	14"	16"
А	10 5/16"	12 5/16"	14 5/16"	16 5/16"
В	14"	16"	18"	20"
С	16"	18"	20"	22"
STOCK#	99145	99245	99345	99445