MOEN[®]

There is more than one version of this model. Page down to identify the version you have.

DESCRIPTION

- Metal and brass construction with Chrome plated finish, also in Classic Brushed Nickel (CBN) finish
- Single function handheld shower with non-positive shut off
- Contains: hand-held shower, stainless steel, 1 1/2" dia. slide bar grab bar, drop ell, 72" metal hose and mounting hardware
- Easy cleaning rubber nozzles

FLOW

1.75 gpm (6.6 L/min) at 80 psi

STANDARDS

- Third party certified to Watersense®, ASME A112.18.1/CSA B-125.1, ASSE 1014 and all applicable requirements referrenced therein
- Backflow prevention compliance through ASME A112.18.3
- Includes ADA compliant grab bar

WARRANTY

- Lifetime limited warranty against leaks, drips and finish defects to the original homeowner
- 10 year limited warranty when used in a multifamily installation
- 5 year limited warranty when used in a commercial installation Visit www.moen.com/support for complete details and limitations





Specifications

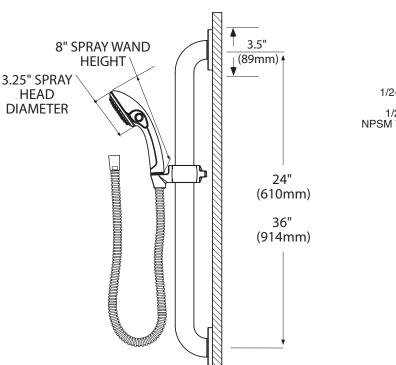


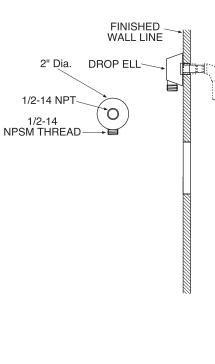
Handheld With

Slide Bar/Grab Bar

Model: 52224GBM17 series (24" Grab Bar)

52236GBM17 series (36" Grab Bar)





CRITICAL DIMENSIONS

(DO NOT SCALE)

FOR MORE INFORMATION CALL: 1-800-BUY-MOEN www.moen.com

MOEN[®]

DESCRIPTION

- Metal and brass construction with Chrome plated finish, also in Classic Brushed Nickel (CBN) finish
- Single function handheld shower with non-positive shut off
- Contains: hand-held shower, stainless steel, 1 1/2" dia. slide bar grab bar, drop ell, 69" metal hose and mounting hardware
- Easy cleaning rubber nozzles

FLOW

1.75 gpm (6.6 L/min) at 80 psi

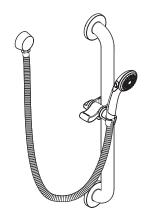
STANDARDS

- Third party certified to Watersense®, ASME A112.18.1/CSA B-125.1,
 ASSE 1014 and all applicable requirements referrenced therein
- Backflow prevention compliance through ASME A112.18.3
- Includes ADA compliant grab bar

WARRANTY

 Warranted for 5 years against material or manufacturing defects

Specifications

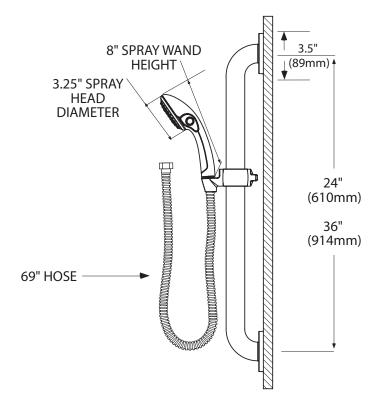


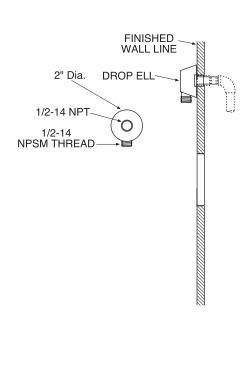
Handheld With Slide Bar/Grab Bar

Model: 52224GBM17 (24" Grab Bar) 52224GBM17CBN (24" Grab Bar) 52236GBM17 (36" Grab Bar) 52236GBM17CBN (36" Grab Bar)









CRITICAL DIMENSIONS

(DO NOT SCALE)