

# **Specifications**

### **DESCRIPTION**

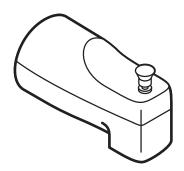
- Metal construction with various finishes identified by suffix
- Designed to be installed on a 1/2" pipe slip fit-CC connection

## **STANDARDS**

• Third party certified to meet ASME A112.18.1/ CSA B125.1 and all applicable requirements referenced therein

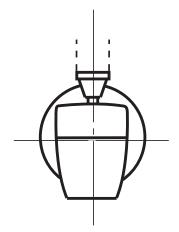
#### **WARRANTY**

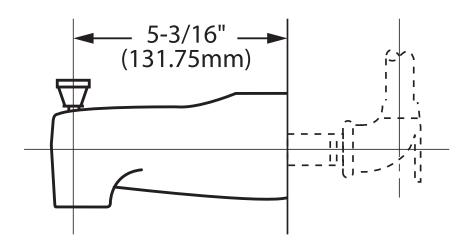
- Lifetime limited warranty against leaks, drips and finish defects to the original consumer purchaser
- 5 year warranty if used in commercial installations



MOEN
Diverter Tub Spout 1/2" Slip Fit

**Models:** 3931 series 3929 series





## **CRITICAL DIMENSIONS**

(DO NOT SCALE)