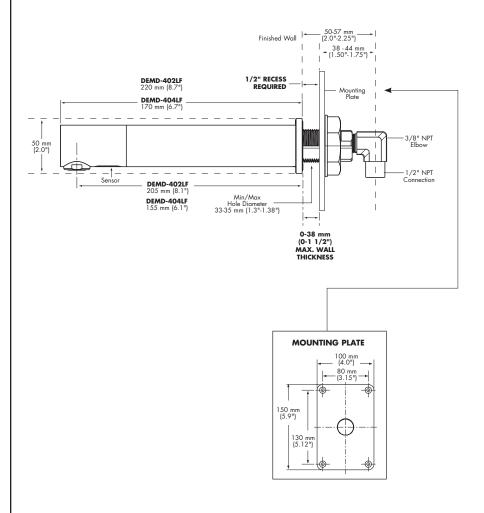




HARDWIRE OPERATED WALL MOUNT LAVATORY FAUCET



SIDE VIEW



SPECIFICATION: (example)

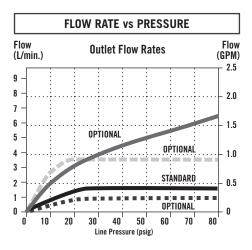
- Wall mount electronic lavatory faucet
- Sensor detects user's hand to activate water flow
- 24 VAC to 9 VDC converter supplied for use with standard transformer like 060704A (order separately) – 060958A DEMD Power Supply can also be used, but without converter
- 0.5 gpm (1.9 L/min) aerator

DEMD-402 SERIES

- Electronic faucet for cold or pre-mixed water
 8" spout
- ☐ DEMD-402LF (Chrome)
- ☐ DEMD-402LF-NS (Nickel Stainless)

DEMD-404 SERIES

- Electronic faucet for cold or pre-mixed water
 6" spout
- ☐ DEMD-404LF (Chrome)
- ☐ DEMD-404LF-NS (Nickel Stainless)



APPROVALS:



- IAPMO certified
- Complies to ASME A112.18.1/CSA B125.1
- Indicates compliance to ICC/ANSI A117.1
- Verified compliant with 0.25% weighted average Pb content regulations

(Contact Delta Representative for State and/or Local Approvals.)

Note: Measurements may vary ± 6mm (0.25")

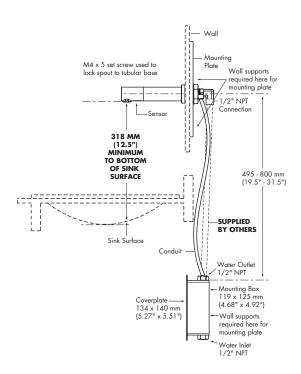
DEMD Series Electronic Lavatory Faucets (Infrared)



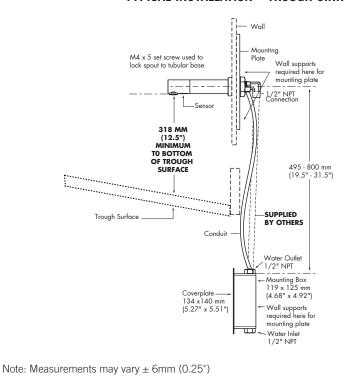


HARDWIRE OPERATED WALL MOUNT LAVATORY FAUCET

TYPICAL INSTALLATION - BASIN SINK



TYPICAL INSTALLATION - TROUGH SINK



DEMD-402 SERIES

Electronic faucet for cold or pre-mixed water – 8" spout

- DEMD-402LF Chrome Finish
- DEMD-402LF-NS Nickel Stainless Finish

DEMD-404 SERIES

Electronic faucet for cold or pre-mixed water – 6" spout

- DEMD-404LF Chrome Finish
- DEMD-404LF-NS Nickel Stainless Finish

OPERATION

Sensing Range:

- Factory set to 8.0" \pm 1.5" (200 mm \pm 40 mm)
- Adjustable from 3.15" to 11.8" (80 mm to 300 mm) with optional remote control
- Minimum distance of 12.5" (318 mm) from sensor to sink/trough surface

Maximum Run Time:

90 seconds, adjustable with remote control

OPTIONAL ACCESSORIES

(Order Separately)

□ 060958A

 DEMD Plug-In Power Supply – Output 9 VDC (Optional)

□ 060967A

Remote Control (Optional)

□ 063256A (Chrome Only)

• 0.35 gpm (1.32 L/min) spray outlet

□ 060961A (Chrome)

• 1.0 gpm (3.8 L/min) aerator

☐ 061118A (Chrome)

• 1.5 gpm (5.7 L/min) Careguard® laminar outlet

□ 061046A

- · Battery Box for one 9 volt battery
- Battery operation requires separate order of Battery Box and 9 volt battery