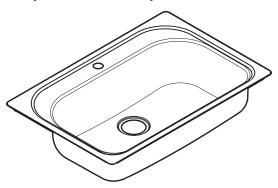


Buy it for looks. Buy it for life.®



SINK DESCRIPTION

- 1800 Series single bowl drop-in sink
- 18 gauge stainless steel
- Rear drain location
- · 1 to 4 faucet holes as indicated
- Channel mounting system, hardware included
- SoundSHIELD sound absorbing system

CUT OUT DIMENSIONS

32-1/2" x 21-1/2" with 3/8" corner radius

STANDARDS

 Third party certified by IAPMO to meet ASME A112.19.3/CSA B45.4 and all applicable specifications referenced

WARRANTY

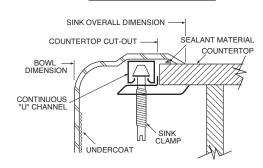
 Limited lifetime warranty against material or manufacturing defects to the original consumer purchaser

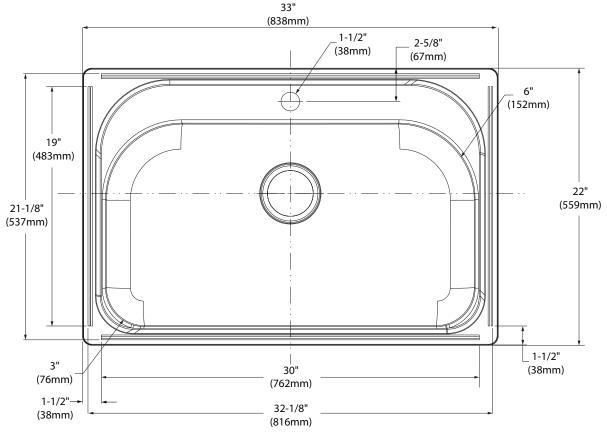
Specifications

Model	Depth-	Number	Drain	Model
Number	Inches	Of Holes	Placement	Specified
G181631	7	n/a	Rear	

MADE USA

Installation Detail





CRITICAL DIMENSIONS

(DO NOT SCALE)