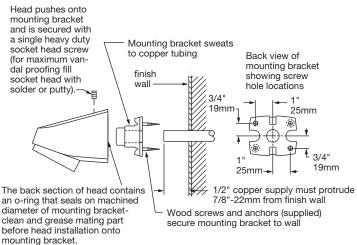
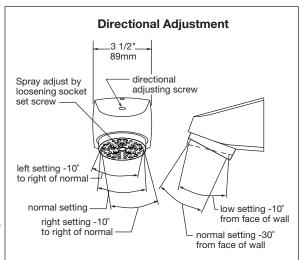
## 4-151

**Suffix A:** Anchor plate to simplify mounting on ceramic tile

**Suffix B:** Back plate and thru bolts for extra thick wall

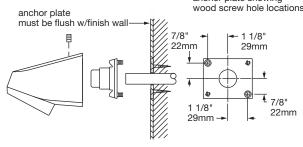
## Standard Installation

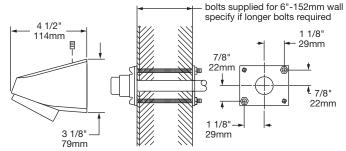




## Installation with Anchor Plate - Suffix "A"

## Front view of anchor plate showing wood screw hole locations

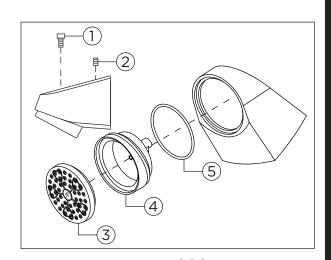




Installation with Back Plate - Suffix "B"

Anchor plate used for ceramic tile application—plate screws to wall and tile is applied up to sides of plate. Mounting bracket is mounted on finished wall with machine screws into anchor plate.

Replacement Parts		
Item	Description	Part Number
1	Adjustment Screw & O-ring	RO-009
2	Set Screw	NO-009
3	Face Plate	
4	Face Plate Body	RO-010
5	Gasket	



Symmons Industries, Inc. • 31 Brooks Drive • Braintree, MA 02184 Phone: (800) 796-6667 • Fax: (800) 961-9621

Website: symmons.com • Email: gethelp@symmons.com

