MultiChoice™ Universal Pressure Balance Tub and Shower





Specification: (example) R10000-UNWS ROUGH-IN only Concealed in-wall MultiChoice™ universal valve Back-to-back capability, Integral screwdriver stops Heavy Duty forged brass valve body 1/2" Universal inlets to accept 1/2" copper, 1/2" iron pipe, PEX or CPVC adaptors 1/2" Male thread inlets/outlets ☐ FINISH TRIM ONLY:

Pressure Balancing cartridge with checks

Non-removeable red/blue temperature markings

Polished chrome plated finish

F


and ... with ... (add product variation) with ... (add shower)

with ... (add valve handle)









TUB AND SHOWER DESCRIPTION	PRODUCT NO.			
ROUGH-IN Valve	R1000	0-UNWS		
FINISH TRIM only	T13H			

PRODUCT VARIATION			SHOWER		HANDLE		
		/			V		
0			Specify "0" When No Shower Outlet Required	0			
1	Shower Valve Only		Standard Brass Fixed Spray Showerhead Arm & Flange 2.2 USGPM (8.4 L/min.)	1			
2	Tub and Shower		3-Function Touch- Clean Showerhead, Arm & Flange 2.5 USGPM (9.5 L/min.)	2	85mm (3.33") Metal Lever Handle		
3			Showerhead Arm & Flange 1.5 USGPM (5.7 L/min.)	3	57mm (2.24") Lever Blade Handle		
4			4	4			
5			Handshower, 610mm (24") S/S Grab Bar with ADA Slide I.5 USGPM (5.7 L/min.) (1)	5			
6			6 Solution (30° Vandal Resistant Cast Wallmount Showerhead I.5 USGPM (5.7 L/min.)	6			
7			7	7			
8			8 H ₂ Okinetic Technology® Showerhead, Arm & Flange, 1.5 USGPM (5.7 L/min.)	8			
9			9	9			

Set screw shower arm flange supplied on Shower Option No. I, 2, 3 and 8. (1) Two check valves in handshower. Refer to www.specselect.com for individual models.

Flowrates are at 80 PSI.

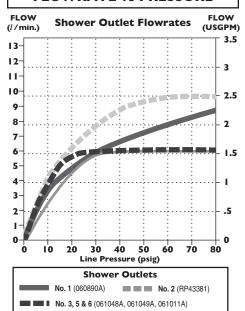


Approvals:

- CSA certified
- Complies to ASME A112.18.1
- Pressure Balance Handle ADA Compliant and meet Handicapped Accessibility Standard ASME A117.1 of less than 5 lbs. operating force.
- Pressure Balance Valve ASSE 1016
- Handshower back flow protection provided by two integral certified check valves in series, which operate independently, ASME A112.18.3 and ASME A112.18.1 / CSA B125.1.
- IAPMO listed

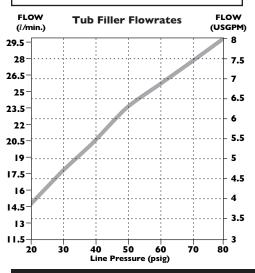
(Contact Delta Representative for State and/or Local Approvals.)

FLOWRATE vs PRESSURE



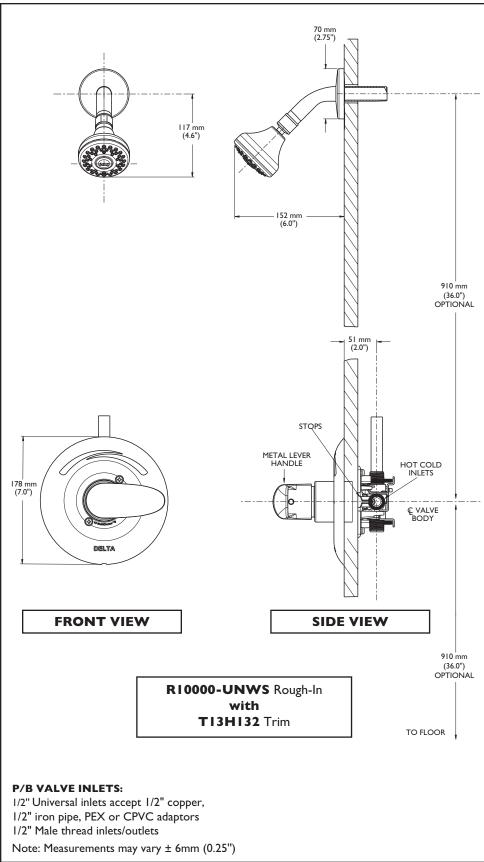
FLOWRATE vs PRESSURE

No. 8 (RP46384)



TECK® COMMERCIAL

MultiChoice[™] Universal Pressure Balance Tub and Shower



Refer to www.specselect.com for individual models.

Note: Use this page front and back as a product submittal sheet.